dormakaba 🚧



Vestibule push plate stainless steel actuator

Automatic swinging doors

Description

dormakaba's vestibule push plate improves overall access and seamlessly integrates with automatic door operator activation.

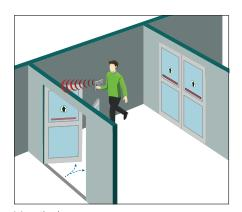
These ADA compliant push plates combine two jamb-style plates that fit into one double gang mounting box for ease of installation. These vestibule push plates may be hardwired to the door operator or connected to dormakaba wireless transmitters.

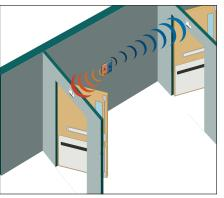
Features & benefits

- 1⁄16" thick stainless steel for maximum durability.
- Concealed fasteners to minimize vandalism.
- Complete kits available including plates, mounting boxes, and optional wireless devices for ease of ordering.
- Compatible with both surface and flush mount boxes.



Applications



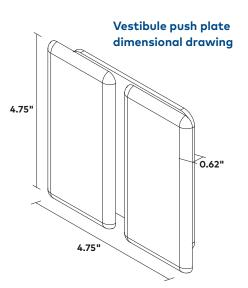


Vestibule

Wireless compatibility

Technical specifications

Faceplate material	16 gauge, 304 2B Stainless Steel
Backplate material	1/8" thick, Aluminum
Mounting screws	Stainless Steel, 6-32 × 1" & 8-32 × 1" Allen head size: 5/64"
Cherry switch	Single-pole, 15 A, COM / NO / NC, UL Recognized
Compatible wireless frequencies	900, 433, or 300 MHz



Vestibule push plate



DX3339-151 "PUSH TO OPEN TEXT & INTERNATIONAL SYMBOL FOR ACCESS (ISA) ICON



dormakaba USA Inc. Dorma Drive, Drawer AC Reamstown, PA 17567 844-SPECNOW

www.dormakaba.us

dormakaba Canada 1680 Courtney Park Dr. Unit 13 Mississauga, ON L5T 1R4 800.387.4938

www.dormakaba.ca