dormakaba 🚧







Rectangular jamb switch

Automatic swinging doors

Description

dormakaba's jamb switches are heavy-duty, ADA-compliant door controls. The 1-3/4" × 4-1/2" rectangular faceplates are stainless steel or solid brass, and the assembly is designed for easy installation directly on the aluminum jamb (or use optional surface box). The N.O. tubular switch requires minimal frame cut out, is rated 3 Amps @ 30V DC, and provides virtually silent operation.

Application

dormakaba's switch is designed for areas where an easy-to-activate, high-visibility switch is desired. Ideal for high-traffic areas, hospitals, wheelchair access, seniors' residences, etc. It can be surface or flush mounted.

Our jamb switch is designed to control electric strikes, electromagnetic locks, and automatic doors. It may also be used for shunting, bypassing alarms, request to exit, timed functions, and many other applications.

The switches are made for high frequency usage for both indoor and outdoor environments. dormakaba's switches are versatile and can be supplied in various configurations and finishes to suit any commercial, industrial, or residential application.

Features

- Mounts in aluminum jamb or in surface boxes.
- Available in vertical format.
- Durable stainless steel construction.
- UI/CSA approved SPST N.O. switch, rated 3 Amps @ 30V DC.
- All-active design requires minimal actuation force and meets ADA requirements.
- Various logos & messages.
- Architectural finishes.



Architects/Engineers specifications

The switches shall be easy to activate, ADA compliant, and all-active, whereby pressing any part of the faceplate will activate the device. Faceplates shall be constructed of 18 gauge stainless steel or solid brass with dimensions of $13/4" \times 41/2"$, and have concealed mounting screws for tamper resistance. Switches shall use plastic spacers and rubber dampers for noise reduction. Actuating switch shall be of a compact tubular style rated 3 Amps @ 30V DC.

Technical specifications

Faceplate graphic options

DX3330-075

NO TEXT OR ICON

PUSH TO OPEN

"PUSH TO OPEN" TEXT

DX3330-077

| Voltage | 12/24V AC/DC |
|-----------------|--|
| Contact type | N/O SPST |
| Switch type | Momentary |
| Contact rating | 3 Amps @ 30V DC |
| Temp range | -40°F to 140°F (-40°C to +60°C) |
| Dimensions | 4-1/2" × 1-3/4" × 1-3/16" (114 × 44 × 30) |
| Standard finish | Brushed stainless steel |
| | |

DX3330-076

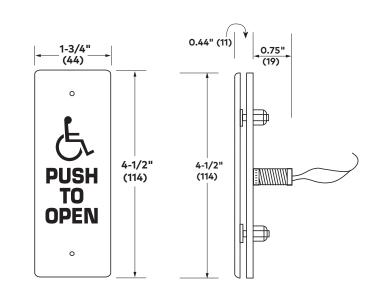
PUSH TO OPEN

"PUSH TO OPEN" TEXT

DX3330-078

& ISA ICON

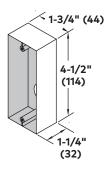
ISA ICON



Mounting boxes

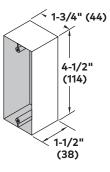
Model DX3330-079

| Size | Narrow/Jamb width. |
|--------------|---|
| Туре | Surface mount box. |
| Construction | Flame and impact resistant black polymer (ABS). |
| Application | Indoor/outdoor, wired. |



Model DX3330-080

| Size | Narrow/Jamb width, extra depth. |
|--------------|---|
| Туре | Surface mount box. |
| Construction | Flame and impact resistant black polymer (ABS). |
| Application | Indoor/outdoor, wired. Required for wireless. |
| | |





dormakaba USA Inc. Dorma Drive, Drawer AC Reamstown, PA 17567 844-SPECNOW www.dormakaba.us dormakaba Canada 1680 Courtney Park Dr. Unit 13 Mississauga, ON L5T 1R4 800.387.4938 www.dormakaba.ca